

Newsletter Producer Price Index (PPI) October, 2017



Republic of Ghana

November 22, 2017

Producer Price Inflation Rate in October 2017 is 8.2%

The Producer Price Index

The Producer Price Index (PPI) measures the average change over time in the prices received by domestic producers for the production of their goods and services. The PPI for Ghana reports the producer price indices with reference to September 2006, the base period. This release shows the annual (year-on-year) and monthly producer inflation rates for all industry and three major sub-sectors of industry (Mining and Quarrying, Manufacturing and Utilities) for the last twelve months. The figures for the month of October 2017 are provisional, and are subject to revision when additional data become available. All other indicators are final.

October 2017 Producer Inflation

The Producer Price Inflation rate for October 2017 was 8.2 percent. This rate indicates that, between October 2016 and October 2017 (year-on-year), the PPI increased by 8.2 percent. This rate represents a 0.7 percentage point increase in producer inflation relative to the rate recorded in September 2017 (7.5%). The month-on-month change in producer price index between September 2017 and October 2017 was 0.1 percent (Table 1).

Table1: PPI for September and October 2017

	Index level	Change rate (%)	
Month	Sept 2006=100	Monthly	Yearly
September, 2017	p567.7	p1.8	p7.6
September, 2017 rev	567.6	1.7	7.5
October, 2017	p568.3	P0.1	P8.2

p = Provisional

The producer price inflation in the Mining and Quarrying sub-sector increased by 1.3 percentage points over the September 2017 rate of 11.2 percent to record 12.5 percent in October 2017. The producer inflation for Manufacturing which constitutes more than two-thirds of total industry increased by 0.7 percentage point, to record 9.1 percent. The utilities sub-sector recorded an inflation rate of 0.5 percent in October 2017 indicating a decrease of 0.1 percentage point compared with the September 2017 rate.

Table 2: PPI and Inflation by Sector, October 2017 (September 2006= 100)

Sector	Index level	Change rate (%)	
	Sept 2006=100	Monthly	Yearly
Mining & Quarrying	1,105.8	-2.8	12.5
Manufacturing	451.3	0.8	9.1
Utilities	796.9	-0.03	0.5
ALL INDUSTRY	568.3	0.1	8.2

The data in this table are provisional.

Trends

In October 2016, the producer price inflation rate for all industry was 9.7 percent. The rate increased to 11.9 percent in November 2016 but it declined consistently to record 3.1 percent in January 2017. In February 2017, the rate increased to 5.4 percent and

then to 6.0 percent in March 2017 but declined consistently to record 2.0 percent in July 2017. Since then, the rate has increased consistently to record 8.2 percent in October 2017.

Manufacturing Sector

During the month of October 2017, five out of the sixteen major groups in the manufacturing sub-sector recorded inflation rates higher than the sector average of 9.1 percent. Manufacture of coke, refined petroleum products recorded the highest inflation rate of 36.8 percent while manufacturing of electrical machinery and apparatus n.e.c recorded the lowest producer price inflation rate of -1.6% (Fig. 2).

Petroleum Price Index

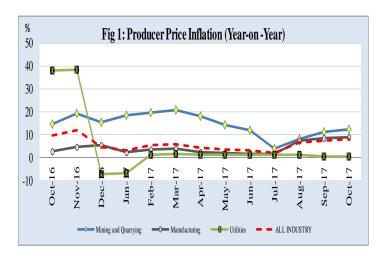
The producer inflation rate in the petroleum subsector was -7.4 percent in October 2016. The rate increased to -0.1 percent in December 2016. In January 2017, the rate declined to -6.9 percent but increased consistently to 5.3 percent in March 2017. It declined to -1.2 percent in April 2017 and then to -4.5 percent in May 2017. Subsequently, it increased consistently to record 36.8 percent in October 2017 (Fig 3).

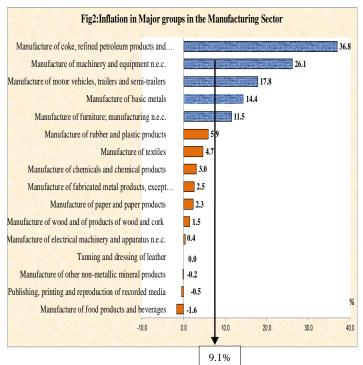
Highlights

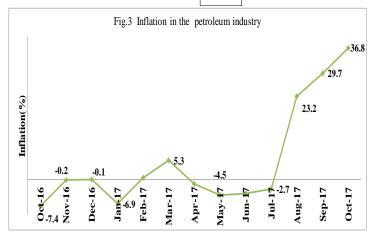
The year-on-year producer inflation for all industry was 8.2 percent in October 2017; the monthly change rate was 0.1 percent.

The Mining and Quarrying sub-sector recorded the highest year-on-year producer price inflation rate of 12.5 percent followed by the Manufacturing subsector with 9.1 percent. The Utilities sub-sector recorded the lowest year-on-year producer inflation rate of 0.5 percent.

With respect to the monthly changes, Manufacturing recorded the highest rate of 0.8 percent followed by the Utilities sub-sector with -0.03 percent. The Mining and Quarrying sub-sector recorded the lowest rate of -2.8 percent.







Copies of the Newsletter may be obtained from the information desk of Ghana Statistical Service or the GSS website at statsghana.gov.gh. For details of the PPI and for any further explanation, please contact the Industrial Statistics Section of the GSS or call 0302-682640. You may also contact us at the following address: Ghana Statistical Service, P. O. Box GP1098, Accra, Ghana